

IEI offers complete robust panel solutions for harsh industrial environments. The product portfolio varies from sizes and performance. To catch the wave of cloud computing and intelligent solutions, IEI introduces the iRIS remote management solution to enhance efficiency for system integration. With all these benefits, IEI is your solid solution for industrial computing.

> Heavy Industrial Panel PC Product Line

General Purpose Panel PC

Size	Intel® Bay Trail	Intel® H81	Intel® ULT5
8"	PPC-F08B-BT		
10.4"	PPC-F10B-BT		
12.1"	PPC-F12B-BT		
15"	PPC-F15B-BT	PPC-F15A-H81	PPC-F15D-ULT5
15.6"			PPC-FW15D-ULT5
17"	PPC-F17B-BT	PPC-F17A-H81	PPC-F17D-ULT5
18.5"			PPC-FW19D-ULT5

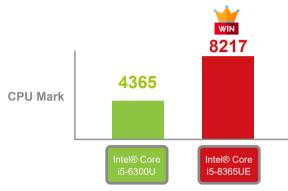
Verticak Market Panel PC

Solutions	Marine Series		
Size	Intel® QM87 (PPC) Embedded Box		
12"			
15"		SBOX-100-QM87	
19"	S19A-QM87		

PPC-F-ULT5 Series

8th GEN. Intel[®] Core[™] Mobile Processor

Powered by 8th Generation Intel® Whiskey Lake U-Series Processors, PPC-FxxD-ULT5 Series Panel PC not only delivers improved graphics performance but also supports passive cooling design without fans. In addition, it is equipped with HDMI port, allowing users to easily clone or extend screen to a second monitor.



	Intel® Core™ i5-6300U	Intel® Core™ i5-8365UE
Cores	2	4
Threads	4	8
Process	14nm	14nm
TDP	15W	15W
Cache	3MB	6MB
Base Clock	2.4GHz	1.6GHz
Boost Clock	3.0GHz	4.1GHz

>> 802.3bt PoE PD Supported

The PPC-FxxD-ULT5 industrial Power-over-Ethernet (PoE) modular panel PCs use a totally fanless cooling system and energy efficient CPU for optimal performance. The PoE-powered panel PC has been designed for use in Machine-to-Machine (M2M), Industrial Internet of Things (IIoT), and smart building automation.

PoE technology enables a facility to safely transfer electrical power, along with data, to touchscreen PCs over a standard category 5 cable in an Ethernet network. Thus, the panel PCs do not require modification of existing Ethernet cabling infrastructure and do not require a dedicated power source; making deployment fast, simple, and highly cost-effective. For added convenience and versatility, the PPC-FxxD-ULT5 panel PC with PoE function and P-CAP touchscreen can be mounted in panel, on wall or desktop.

GPOE-PD-BT01-R10

- Support PoE IEEE802.3 af/at/bt
- Support up to 71watt PD
- PCIe Mini form factor (IEI defined pinouts)







Modular Architecture



High Flexibility

The panel modules (available in 6 sizes) installed on the box PC can be swapped to provide up to 7 platform solutions for diverse applications



Quick Maintenance

The defective module can be separated and replaced with a new module on site; there is no need to unmount the whole system, guaranteeing minimum downtime



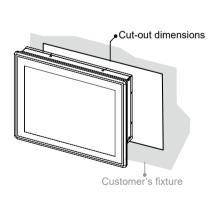
Faster Time to Market

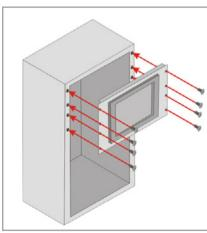
Build the system upon specific hardware (CPU, memory, add-on-card, etc.) requirement with faster time-to-market, reducing total cost of ownership for solution providers.

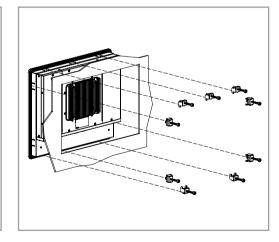


Backward-Compatible with PPC-F series

The cutout size of PPC-FxxD series is backward compatible with PPC-F series in panel mounting. There is no need to build a new fixture to integrate the PPC-FxxD series and it is easy to upgrade the performance from 4th Gen Intel® Core™ to 8th Gen Intel® Core™ with existing fixture.










IP66 Front Panel Protection

PPC-FxxC series provides front mechanical IP dust and water resistant design. The sealing concept of PPC-FxxC contains the following product sealing to offer rugged IP66 front protection:

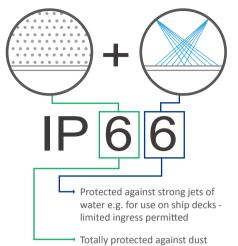
- PCAP touchscreen to front aluminum bezel with waterproof glue dispensing
- Internal dust sealing poron from LCD to the touchscreen
- Rubber sealing for mounting to the equipment



Test for protection against dust



Test for protection against water



Anti-glare and UV-resistant Touch Screen **Ideal for Outdoor Applications**

Etching anti-glare, never peel off!

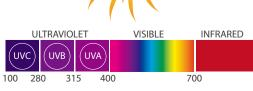
The PPC-FxxC series is built with anti-glare touch screen, which has lower reflection compared to normal touch screen. The reflection will reduce from 8% to 1% and it will eliminate the interference of shine and lights on displays and improve the screen clarity.



UV-resistant ensures reliable continuous operation for mission critical applications

Outdoor applications exposing to direct sunlight and long-term ultraviolet (UV) light will affect PCAP panel appearance such as PCAP top glass hard coat cracking and hazing, or varying degrees of yellowing and bubbling. Thus, IEI offers a UV resistant PCAP touch solution to equip outdoor industrial systems exposed to direct long-term sunlight with anti-UV characteristics.

- Blocks UV wavelengths less than ≈340nm
- Meets ASTM G154 performance criteria Cycle 1 for 1000 hours





PPC-F-ULT5 Series Selection Guide





	1.00.0:	45"	45.00	
LCD Size		15"	15.6"	
	Model	PPC-F15D-ULT5	PPC-FW15D-ULT5	
	LCD Size	15"	15.6"	
	Max. Resolution	1024 x768	1366x768	
	Brightness (cd/m²)	450	400	
TFT LCD	Contrast Ratio	800:1	500:1	
	LCD Color	16.2M	16.2M	
	Pixel Pitch (mm)	0.29 x 0.29	0.252 x 0.252	
	Viewing Angle (H/V)	160°/150°	170°/160°	
	Backlight MTBF (Hrs)	70,000	50,000	
Touch Screen	Touchscreen Type	Projected capacitive type with 10-	-point multitouch and anti-glare coating	
Touch ocreen	Touch Controller	EETI	EXC3000	
	СРИ		Core™ i5-8365UE 4.10GHz Celeron® 4305UE 2.00GHz	
System	Memory	2 x 260-pin 2400 MHz dual-channel DDR	4 unbuffered SO-DIMM supporting up to 32GB	
	Graphics Engine	Intel® HD Graphics Gen 9 Engines with 1	6 low-power execution units, 4K codec decode	
	Ethernet	2 x Intel® I2	11,1 x Intel® I219	
Storage		2.5" HDD/SS	D SATA 6Gb/s bay	
I/O Ports and Sw	itches	4 x USB 3.2 Gen 2 (10Gbps) 1 x HDMl output 1 x RS-232/422/485 1 x RS-232 3 x GbE LAN (2 for PoE PD GbE LAN)	1 x 12V DC jack 1 x Power switch with LED indicator (blue) 1 x AT/ATX switch 1 x Line-out 1 x Reset button	
Expansion Slots		1 x NGFF M.2 2230 A Key (PCIe x1, USB signal) 1 x NGFF M.2 2280 M Key (support PCIe 3.0 x4 NVMe) 2 x PoE PD module socket (by IEI pin definition)		
Thermal Solution	1	Fanless		
Watchdog Timer		Software Programmable support 1~255 sec. system reset		
	Dimensions (mm) (W x H x D)	378.5 x 303 x 75	400.1 x 253.3 x 77.1	
	Cutout Dimensions (W x H) (mm)	361.1 x 285.6	379.1 x 232.3	
Construction	Net Weight (kg)	6.1	7.1	
	Color	PANT	ONE 296 C	
	Front Frame	Aluminu	m die-casting	
	Rear Cover	She	eet metal	
	Mounting	Wall mount, Panel mount, Rack mount		
	Operating Temp.	-10°C ~ 50	°C (with air flow)	
	Storage Temp.	-20°C ~ 60°C		
	Humidity	10% ~ 95% (non-condensing)		
Environmental	Vibration	5~17Hz, 0.1 double amplitude displacement 17~640Hz 1.5G acceleration peak to peak		
	Shock	10G acceleration	on part to part (11ms)	
	Safety & EMC	CE / FCC class A		
Power Input		12V DC input		

PPC-F-ULT5 Series Selection Guide





LCD Size		17"	18.5"	
	Model	PPC-F17D-ULT5	PPC-FW19D-ULT5	
	LCD Size	17"	18.5"	
	Max. Resolution	1280 x 1024	1366 x 768	
	Brightness (cd/m²)	350	400	
TETLOD	Contrast Ratio	1000:1	1000:1	
TFT LCD	LCD Color	16.7M	16.7M	
	Pixel Pitch (mm)	0.26 x 0.26	0.3 x 0.3	
	Viewing Angle (H/V)	170°/160°	170°/160°	
	Backlight MTBF (Hrs)	50,000	50,000	
T	Touchscreen Type	Projected capacitive type with 10-	point multitouch and anti-glare coating	
Touch Screen	Touch Controller	EETI	EXC3000	
	CPU		ore™ i5-8365UE 4.10GHz eleron® 4305UE 2.00GHz	
System	Memory	2 x 260-pin 2400 MHz dual-channel DDR4	unbuffered SO-DIMM supporting up to 32GB	
	Graphics Engine	Intel® HD Graphics Gen 9 Engines with 16 low-power execution units, 4K codec decode		
	Ethernet	2 x Intel® I21	1, 1 x Intel® I219	
Storage		2.5" HDD/SSE	SATA 6Gb/s bay	
I/O Ports and Swi	tches	4 x USB 3.2 Gen 2 (10Gbps) 1 x HDMI output 1 x RS-232/422/485 1 x RS-232 3 x GbE LAN (2 for PoE PD GbE LAN)	1 x 12V DC jack 1 x Power switch with LED indicator (blue) 1 x AT/ATX switch 1 x Line-out 1 x Reset button	
Expansion Slots		1 x NGFF M.2 2230 A Key (PCIe x1, USB signal) 1 x NGFF M.2 2280 M Key (support PCIe 3.0 x4 NVMe) 2 x PoE PD module socket (by IEI pin definition)		
Thermal Solution		Fanless		
Watchdog Timer		Software Programmable support 1~255 sec. system reset		
	Dimensions (mm) (W x H x D)	408.4 x 341.4 x 75.6	469.8 x 289.2 x 76.9	
	Cutout Dimensions (mm)	391 x 324	447.8 x 257.2	
	Net Weight (kgs)	7.2	7.3	
Construction	Color	PANTO	DNE 296 C	
	Front Frame	Aluminur	n die-casting	
	Rear Cover	She	et metal	
	Mounting	Wall mount, Panel mount, Rack mount		
	Operating Temp.	-10°C ~ 50°C (with air flow)		
	Storage Temp.	-20°C ~ 60°C		
Environmental	Humidity	10% ~ 95% (non-condensing)	
Liiviioiiiileiital	Vibration	5~17Hz, 0.1 double amplitude displacement	ent 17~640Hz 1.5G acceleration peak to peak	
	Shock	10G acceleratio	n part to part (11ms)	
	Safety & EMC	CE / FCC class A		
Power Supply		12V DC input		

PPC-F-ULT5

15"/15.6" Panel PC Based on Intel® Whiskey Lake ULT Processor

Features

- 15"~17" Panel PC with Intel® Whiskey Lake Core™ i5-8365UE, Intel® Celeron® 4305UE
- Low power consumption and fanless design
- IP66-rated front panel for water and dust resistance
- Modular architecture
- VESA 100 mm standard mounting holes for varied mounting demands
- Support PoE PD power
- Support NVMe SSD















Model		PPC-F15D-ULT5	PPC-FW15D-ULT5	
	LCD Size	15"	15.6"	
	Max. Resolution	1024 x 768	1366 x 768	
TFT LCD	Brightness (cd/m²)	450	400	
	Contrast Ratio	800:1	500:1	
	LCD Color	16.2M	16.2M	
	Pixel Pitch (mm)	0.29 x 0.29	0.252 x 0.252	
	Viewing Angle (H/V)	160°/150°	170°/160°	
	Backlight MTBF (Hrs)	70,000	50,000	
T 0	Touchscreen Type	Projected capacitive type with 10-po	int multitouch and anti-glare coating	
Touch Screen	Touch Controller	EETI EX	KC3000	
	CPU	8th Genertion Intel® Cor 8th Genertion Intel® Cel	e™ i5-8365UE 4.10GHz eron® 4305UE 2.00GHz	
	Memory	2 x 260-pin 2400 MHz dual-channel DDR4 u	inbuffered SO-DIMM supporting up to 32GB	
System	Graphics Engine	Intel® HD Graphics Gen 9 Engines with 16 I	ow-power execution units, 4K codec decode	
	Ethernet	2 x Intel® I211,1 x Intel® I219		
	TPM	On-board TPM2.0		
Storage		2.5" HDD/SSD SATA 6Gb/s bay		
I/O Ports and Switches		4 x USB 3.2 Gen 2 (10Gbps) 1 x HDMI output 1 x RS-232/422/485 1 x RS-232 3 x GbE LAN (2 for PoE PD GbE LAN)	1 x 12V DC jack 1 x Power switch with LED indicator (blue) 1 x AT/ATX switch 1 x Line-out 1 x Reset button	
Expansion Slo	ts	1 x NGFF M.2 2230 A Key (PCle x1, USB signal) 1 x NGFF M.2 2280 M Key (support PCle 3.0 x4 NVMe) 2 x PoE PD module socket (by IEI pin definition)		
Thermal Soluti	on	Fan	less	
Watchdog Time	er	Software Programmable support 1~255 sec. system reset		
	Dimensions (mm) (W x H x D)	378.5 x 303 x 75	400.1 x 253.3 x 77.1	
	Cutout Dimensions (W x H) (mm)	361.1 x 285.6	379.1 x 232.3	
Canatavation	Net Weight (kg)	6.1	7.1	
Construction	Color	PANTON	IE 296 C	
	Front Frame	Aluminum die-casting		
	Rear Cover	Sheet	metal	
	Mounting	Wall mount, Panel	mount, Rack mount	
	Operating Temp.	-10°C ~ 50°C	(with air flow)	
	Storage Temp.	-20°C ~ 60°C		
Environmostal	Humidity	10% ~ 95% (non-condensing)		
Environmental	Vibration	5~17Hz, 0.1 double amplitude displacement 17~640Hz 1.5G acceleration peak to peak		
	Shock	10G acceleration	part to part (11ms)	
	Safety & EMC	CE / FCC class A		
Power Input		12V D0	C input	

PPC-F-ULT5

17"/18.5" Panel PC Based on Intel® Whiskey Lake ULT Processor

Features

- 17"~18.5" Panel PC with Intel® Whiskey Lake Core™ i5-8365UE, Intel® Celeron® 4305UE
- Low power consumption and fanless design
- IP66-rated front panel for water and dust resistance
- Modular architecture
- VESA 100 mm standard mounting holes for varied mounting demands
- Support PoE PD power
- Support NVMe SSD















Model		PPC-F17D-ULT5	PPC-FW19D-ULT5	
	LCD Size	17"	18.5"	
	Max. Resolution	1280 x 1024	1366 x 768	
	Brightness (cd/m²)	350	400	
TFT LCD	Contrast Ratio	1000:1	1000:1	
	LCD Color	16.7M	16.7M	
	Pixel Pitch (mm)	0.26 x 0.26	0.3 x 0.3	
	Viewing Angle (H/V)	170°/160°	170°/160°	
	Backlight MTBF (Hrs)	50,000	50,000	
	Touchscreen Type	Projected capacitive type with 10-poir	nt multitouch and anti-glare coating	
Touch Screen	Touch Controller	EETI EXI	C3000	
	CPU	8th Genertion Intel® Core 8th Genertion Intel® Celer		
	Memory	2 x 260-pin 2400 MHz dual-channel DDR4 un	buffered SO-DIMM supporting up to 32GB	
System	Graphics Engine	Intel® HD Graphics Gen 9 Engines with 16 lo	w-power execution units, 4K codec decode	
	Ethernet	2 x Intel® I211, 1	x Intel® I219	
	TPM	On-board	TPM2.0	
Storage		2.5" HDD/SSD SATA 6Gb/s bay		
I/O Ports and Switches		4 x USB 3.2 Gen 2 (10Gbps) 1 x HDMI output 1 x RS-232/422/485 1 x RS-232 3 x GbE LAN (2 for PoE PD GbE LAN)	1 x 12V DC jack 1 x Power switch with LED indicator (blue) 1 x AT/ATX switch 1 x Line-out 1 x Reset button	
Expansion Slots		1 x NGFF M.2 2230 A Key (PCIe x1, USB signal) 1 x NGFF M.2 2280 M Key (support PCIe 3.0 x4 NVMe) 2 x PoE PD module socket (by IEI pin definition)		
Thermal Solution		Fanle	ess	
Watchdog Timer		Software Programmable support 1~255 sec. system reset		
	Dimensions (mm) (W x H x D)	408.4 x 341.4 x 75.6	469.8 x 289.2 x 76.9	
	Cutout Dimensions (mm)	391 x 324	447.8 x 257.2	
	Net Weight (kgs)	7.2	7.3	
Construction	Color	PANTONE	E 296 C	
	Front Frame	Aluminum di	e-casting	
	Rear Cover	Sheet metal		
	Mounting	Wall mount, Panel m	ount, Rack mount	
	Operating Temp.	-10°C ~ 50°C (v	with air flow)	
	Storage Temp.	-20°C ~	60°C	
Environment-l	Humidity	10% ~ 95% (nor	n-condensing)	
Environmental	Vibration	5~17Hz, 0.1 double amplitude displacement	17~640Hz 1.5G acceleration peak to peak	
	Shock	10G acceleration p	art to part (11ms)	
	Safety & EMC	CE / FCC class A		
Power Supply		12V DC	input	

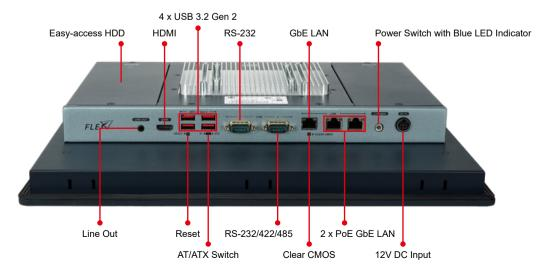
Ordering Information

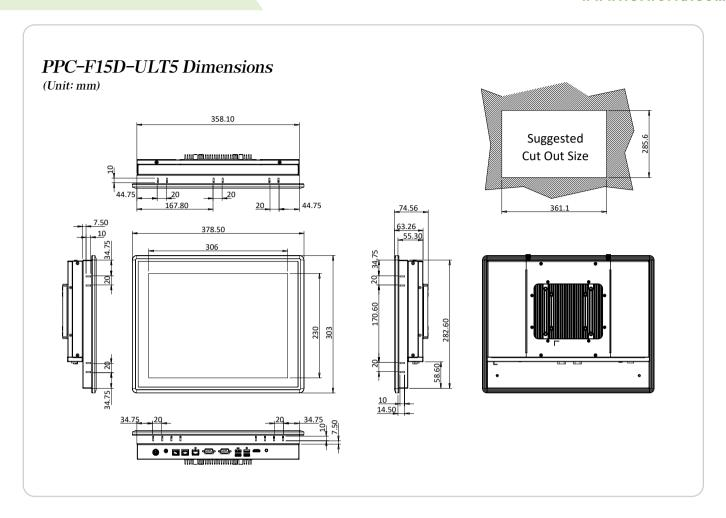
Part No.		Description
15"	PPC-F15D-ULT5-i5/4G/PC-R10	15" 450 cd/m² 1024 x 768 Panel PC with 14nm 8th gen. Intel® Whiskey Lake Core™ i5-8365UE TDP 15W on-board Processor (ULT), 4GB DDR4 RAM x1, 12VDC input, PCAP touch with AG, R10
15"	PPC-F15D-ULT5-C/4G/PC-R10	15" 450 cd/m² 1024 x 768 Panel PC with 14nm 8th gen. Intel® Whiskey Lake Celeron® 4305UE TDP 15W on-board Processor (ULT), 4GB DDR4 RAM x1, 12VDC input, PCAP touch with AG, R10
15.6"	PPC-FW15D-ULT5-i5/4G/PC-R10	15.6" 400 cd/m² 1366 x 768 Panel PC with 14nm 8th gen. Intel® Whiskey Lake Core™ i5-8365UE TDP 15W on-board Processor (ULT), 4GB DDR4 RAM x1, 12VDC input, PCAP touch with AG, R10
13.0	PPC-FW15D-ULT5-C/4G/PC-R10	15.6" 400 cd/m² 1366 x 768 Panel PC with 14nm 8th gen. Intel® Whiskey Lake Celeron® 4305UE TDP 15W on-board Processor (ULT), 4GB DDR4 RAM x1, 12VDC input, PCAP touch with AG, R10
17"	PPC-F17D-ULT5-i5/4G/PC-R10	17" 350 cd/m² 1280 x 1024 Panel PC with 14nm 8th gen. Intel® Whiskey Lake Core™ i5-8365UE TDP 15W on-board Processor (ULT), 4GB DDR4 RAM x1, 12VDC input, PCAP touch with AG, R10
17"	PPC-F17D-ULT5-C/4G/PC-R10	17" 350 cd/m² 1280 x 1024 Panel PC with 14nm 8th gen. Intel® Whiskey Lake Celeron® 4305UE TDP 15W on-board Processor (ULT), 4GB DDR4 RAM x1, 12VDC input, PCAP touch with AG, R10
18.5"	PPC-FW19D-ULT5-i5/4G/PC-R10	18.5" 400 cd/m² 1366 x 768 Panel PC with 14nm 8th gen. Intel® Whiskey Lake Core™ i5-8365UE TDP 15W on-board Processor (ULT), 4GB DDR4 RAM x1, 12VDC input, PCAP touch with AG, R10
	PPC-FW19D-ULT5-C/4G/PC-R10	18.5" 400 cd/m² 1366 x 768 Panel PC with 14nm 8th gen. Intel® Whiskey Lake Celeron® 4305UE TDP 15W on-board Processor (ULT), 4GB DDR4 RAM x1, 12VDC input, PCAP touch with AG, R10

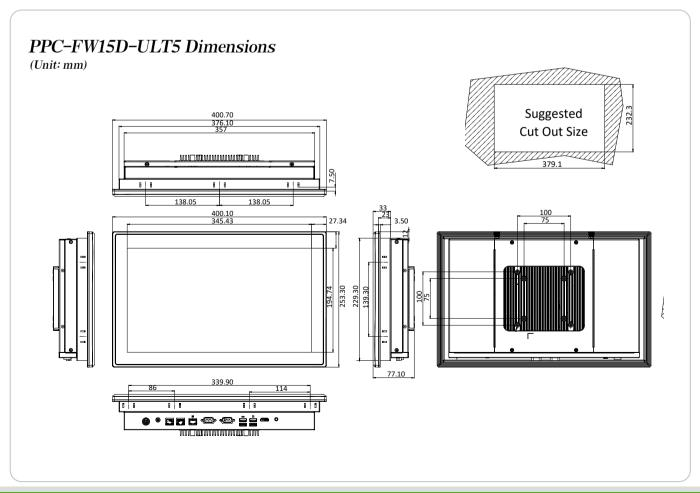
Options

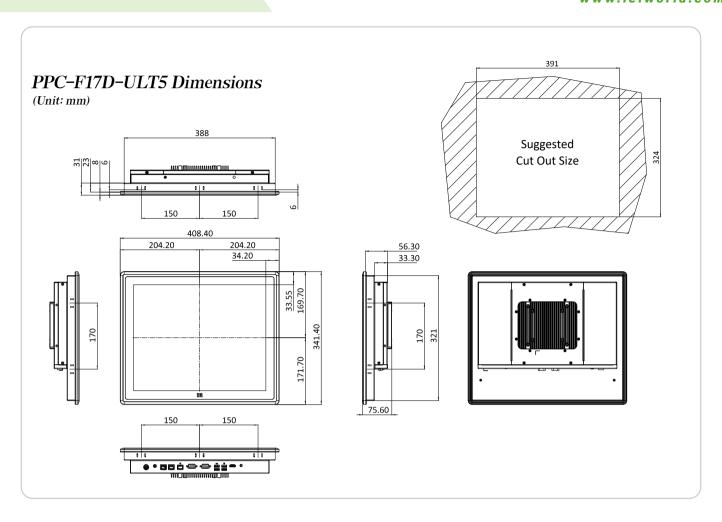
Item	PPC-F15D	PPC-FW15D	PPC-F17D	PPC-FW19D
Arm	ARM-31-RS			
Stand	STAND-A21-R10 STAND-C19-R10			
Wall Mount Kit	WK-190MS-R10			
Panel Mount Kit	FPK-12-R10	FPK-14-R10	FPK-13-R10	FPK-13-R10
Rack Mount Kit	- FRKW15C-R10 - FRKW19C-R10			
PoE PD Kit	GPOE-PD-BT01-R10 (PoE IEEE802.3 af/at/bt, 71W)			

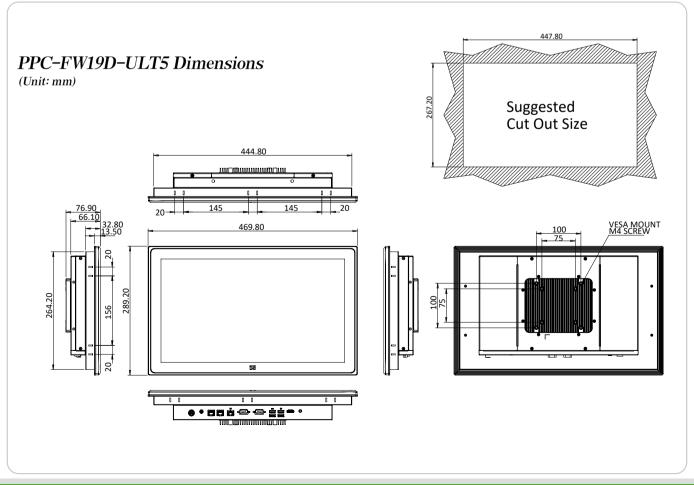
Fully Integrated I/O









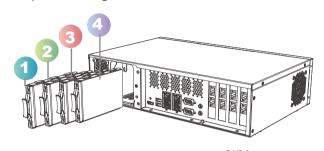


>> 4-Bay Hot-Swappable HDD RAID 0/1/5/10 **Protection**

The FLEX series offers four 2.5"HDD bays with high speed SATA 6Gb/s interface that can expand storage capabilities and enable fast data transfers. The equipped Intel Q370 chipset provides reliable and high performance hardware RAID protection to back-up your media and critical information. You can configure the RAID 0/1/5/10 from the BIOS menu to increase performance and/or provide automatic protection against data loss from drive failure.

What type of RAID do I need?

- RAID 0 (Striping) -The highest performing level
- RAID 1 (Mirroring) -Data safety
- RAID 5 (Distributed Parity)-offers both data safety and performance
- RAID 10 (combining mirroring and striping) data safety and big data volume











Features	RAID 0	RAID 1	RAID 5	RAID 10
Minimum # Drives	2	2	3	4
Data Protection	No	Single-drive failure	Single-drive failure	Up to one disk failure in each sub-array
Capacity Utilization	100%	50%	67%-94%	50%
Typical Application	High end workstations, data logging, real-time rendering, very transitory data	Operating system, transaction database	Data warehousing, web serving, archiving	Fast databases, applictaion servers

Secured and Strong HDD Bays



STEP 1 Unlock the HDD cover with the secured key







STEP 2 Open the HDD cover and you will see four drive trays

STEP 4

Mount the 2.5" SATA HDD /SSD on to the mounting bracket with 4 screws on the bottom of the drive enclosure



STEP 3 Pull out one of the drive trays



STEP 5 Slide the hard drive together with the bracket till the drive is fully inserted into the SATA connector

PPC-F Series

IEI is dedicated to developing impeccable industrial panel PC products. The PPC and PPC-F series industrial panel PCs not only keep rugged design of IP65 protection but also enrich aesthetic experience by implementing the seamless mounting method. The projected capacitive touch option is added to these new series of products to provide up to 2 points multi-touch solution! Additionally, we also provide high performance H81 series and low power consumption Bay Trail series to meet customers' requests.

■ PPC-F Industrial Panel PC Series

The PPC-F series aims at slim and compact design. Therefore, this new series makes a huge improvement in mechanical design to achieve the goal.





■ 8mm Ultra Thin Bezel Design

To enhance aesthetic experience in industrial automation applications, the depth of the front bezel of the PPC-F is only 8mm to minimize the gap between the wall and the system in wall/panel mounting, which is neat and simple during integration.



■ 10-Point Multi Touch

The PPC series supports 10-point projected capacitive touch, enhancing smooth operations! IEI also provides 12" to 24" resistive single type and projected capacitive type touchscreen options to enrich simple and intuitive user experience.



■ Impeccable Front Panel

6H Anti-scratch Touch

The PPC-F series equipped with projected capacitive touchscreen uses 6H hardness vandal proof strengthened glass to prevent damages from physical impact.

Front Bezel IP65 Protection

Designed for harsh environments, the PPC-F series provides front bezel IP65 protection to resist dust and water jet.





■ Built-in 80-Plus Silver Power Supply

The 80-plus silver power supply is implemented into the PPC-F H81 series, which reduces power loss and increases efficiency during power transition. With the certified power supply, the power transition between AC source and DC source couldmaintain up to 85% efficiency, and the power loss is only 15% or less. For customers, the high efficiency of power transition could reduce not only cost but also heat loss.. Furthermore, it could make a friendly environment. (For PPC-F H81 series only)



		Gold	Silver	Bronze	80 Plus
Parameters	Loading	BU GOLD	SILVER	80 BRONZE	80 PLUS
	20%	87%	85%	82%	80%
Efficiency	50%	90%	88%	85%	80%
	100%	87%	85%	82%	80%
Power Factor	50%	90% (across the full range) 90% (@100% Load)			90% (@100% Load)

14. 2

■ PCle Mini Card Expansion

Two full-size PCIe Mini card expansion slots are reserved in the PPC-F series (Depends on models). With a wide variety of IEI PCIe Mini card solutions, it is flexible and easy to add extra functions in the system.

WiFi Module



EMB-WIFI-KIT01-R20

LAN Module







MPCIE-CAN-R10



PPC-F Series Selection Guide







ı	LCD Size	8"	10.4"	12"		
	Model	PPC-F08B-BT	PPC-F10B-BT	PPC-F12B-BT		
	LCD Size	8" (4:3)	10.4"	12" (4:3)		
	Max. Resolution	800 (W) x 600 (H)	800 (W) x 600 (H)	1024 (W) x 768 (H)		
	Brightness (cd/m²)	500	400	600		
Diamlan	Contrast Ratio	500 : 1	700 : 1	700 : 1		
Display	LCD Color	16.2M	16.2M	16.2M		
	Pixel Pitch (mm) (HxV)	0.2025 x 0.0675	0.264 x 0.264	0.24 x 0.24		
	Viewing Angle (V/H)	140° / 120°	160° / 140°	160° / 140°		
	Backlight MTBF (hrs)	50000	30000	50000		
Touch	TouchScreen	5-wire resistive type flat touchscreen, 3H	5-wire resistive type flat touchscreen, 3H	5-wire resistive single touch window, 3H (Anti- glare Surface) 10-point Projected capacitive touch window, 6H (Anti-UV, Anti-glare Surface)		
	Touch Controller	PenMount DMC9000	PenMount DMC9000	Penmount DMC 9000 EETI EXC3188		
	СРИ	Intel® Celeron® J1900 on-board SoC, quad- core, 2GHz	Intel® Celeron® J1900 on-board SoC, quad- core, 2GHz	Intel® Celeron® quad-core J1900 SoC, 2GHz		
	Chipset	N/A	N/A	N/A		
Motherboard	RAM	1 x 204-pin DDR3L SO-DIMM slot (max. 8GB)	1 x 204-pin DDR3L SO-DIMM slot (max. 8GB)	2 x 204-pin 1066/1333 MHz DDR3L SO- DIMM supported (max. 8GB)		
	Ethernet	2 x RTL 8111HN	2 x RTL 8111HN	1 x PCIe GbE by Intel® I210 controller 1 x PCIe GbE by Intel® I211 controller		
	Audio Codec	REALTEK ALC888S	REALTEK ALC888S	REALTEK ALC888S		
I/O Ports and Switches		1 x RS-232 COM port (RJ-45 connector) 1 x RS-232/422/485 COM port (DB-9 connector) (RI/5V/12V) 2 x USB 3.2 Gen 1 (5Gb/s) 2 x GbE LAN 1 x Power switch 1 x Reset button 1 x AT/ATX switch 1 x Audio port (line-out) 1 x 9 V~30 V lockable power jack	1 x RS-232 COM port (RJ-45 connector) 1 x RS-232/422/485 COM port (DB-9 connector) (RI/5V/12V) 2 x USB 2.0 2 x USB 3.2 Gen 1 (5Gb/s) 2 x GbE LAN 1 x Power switch 1 x Reset button 1 x AT/ATX switch 1 x Audio port (line-out) 1 x 9 V~30 V lockable power jack	2 x RJ-45 LAN port 2 x USB 3.2 Gen 1 (5Gb/s) 2 x USB 2.0 1 x HDMI 2 x RS-232 1 x RS-232/422/485 1 x VGA 1 x 9 V~36 V DC jack (4-pin) 1 x 9 V~36 V DC terminal block 1 x Power switch		
Drive Bay	HDD Driver Bay	N/A	1 x 2.5" HDD bay	1 x 2.5" HDD bay		
Dilve Day	SSD		mSATA			
Expansion Slot		(with mSATA/P	1 x Full-size PCIe Mini slot (with mSATA/PCIe/USB signal) 1 x Half-size PCIe Mini slot for Wi-Fi modules			
System Cooli	ng	Fanless	Fanless	Fanless		
Facility	Operating Temperature		-10°C~50°C (14°F~122°F)			
Environment	Storage Temperature	-20°C~60°C (-4°F~140°F)				
		, , ,				

PPC-F Series Selection Guide









LCD Size		15"		17"		
N	lodel	PPC-F15A-H81	PPC-F15B-BT	PPC-F17A-H81	PPC-F17B-BT	
	LCD Size	15" (4:3)	15" (4:3)	17"	17"	
	Max. Resolution	1024 (W)	x 768 (H)	1280 (W)	x 1024 (H)	
	Brightness (cd/ m²)	45	50	350		
Diamless	Contrast Ratio	800	0:1	1000:1		
Display	LCD Color	16.	2M	16.7M		
	Pixel Pitch (mm) (HxV)	0.297	x 0.297	0.26 x 0.26	0.26 x 0.26	
	Viewing Angle (V/H)	160° /	/ 150°	170° / 160°	170° / 160°	
	Backlight MTBF (hrs)	700	000	500	000	
Tamah	Touchscreen			indow, 3H (Anti-glare Surface) ndow, 6H (Anti-UV, Anti-glare Surface)		
Touch	Touch Controller	Penmount DMC 9000 EETI EXC3188				
	CPU	4th generation Intel® Core™ i7/ i5, Pentium® and Celeron® processor, up to TDP 65W CPU	Intel® Celeron® quad-core J1900 SoC, 2GHz	4th generation Intel® Core™ i7/ i5, Pentium® and Celeron® processor, up to TDP 65W CPU	Intel® Celeron® quad-core J1900 SoC, 2GHz	
	Chipset	N/A	Intel® H81	Intel® H81	N/A	
Motherboard	RAM	2 x 204-pin DDR3 SO-DIMM slots (max. 16GB)	2 x 204-pin 1066/1333 MHz DDR3L SO- DIMM supported (max. 8GB)	2 x 204-pin DDR3 SO-DIMM slots (max. 16GB)	2 x 204-pin 1066/1333 DDR3L SO- DIMM supported (max. 8GB)	
	Ethernet			tel® l210 controller tel® l211 controller		
	Audio Codec		Realtek ALC6	662 HD codec		
I/O Ports and Switches		2 x RJ-45 LAN Port 2 x USB 3.2 Gen 1 (5Gb/s) 4 x USB 2.0 1 x HDMI output 4 x RS-232 1 x RS-422/485 1 x MIC-in 1 x Line-out 1 x VGA output 1 x AC/DC power plug (DC model is by build to order manufacturing) 1 x AT/ATX switch 1 x Clear CMOS 1 x Reset button 1 x Power switch	2 x RJ-45 LAN port 2 x USB 3.2 Gen 1 (5Gb/s) 2 x USB 2.0 1 x HDMI 2 x RS-232 1 x RS-232/422/485 1 x VGA 1 x 9 V-36 V DC jack (4-pin) 1 x 9 V-36 V DC terminal block 1 x Line-out 1 x Power switch	1 x Now output 4 x RS-322 1 x RS-422/485 1 x MiC-in 1 x Line-out 1 x VGA output 1 x AC/DC power plug (DC model is by build to order manufacturing)	2 x RJ-45 LAN port 2 x USB 3.2 Gen 1 (5Gb/s) 2 x USB 2.0 1 x HDMI 2 x RS-232 1 x RS-232/422/485 1 x VGA 1 x DC jack (4-pin) 1 x Terminal block 1 x Microphone & speaker 1 x power switch	
Drive Bev	HDD Driver Bay	1 x 2.5" I	HDD bay	1 x 2.5" SATA HDD bay with anti-shook		
Drive Bay	SSD		mS	ATA		
Expansion Slot		1 x Full-size PCIe Mini card 1 x Full-size PCIe Mini card co-lay mSA				
System Coolin	ng	Active fan	Fanless	Active fan	Fanless	
Fault	Operating Temperature		-10°C~50°C	(14°F~122°F)		
Environment	Storage Temperature		-20°C~60°C	(-4°F~140°F)		

PPC-F H81 Series

Intelligent Industrial Panel PC

Features

- Scalable Intel® H81 chipset supports LGA1150 Intel® 4th generation Core™ i7/i5, Pentium® or Celeron® processor with up to 65W TDP
- Robust IP65 aluminum front bezel
- Aesthetic ultra-thin bezel for seamless panel mount installation
- Projected capacitive multi-touch
- Dual full-size PCIe Mini card expansion















	ons			
	Model	PPC-F15A	PPC-F17A	
	LCD Display	15" (4:3)	17" (5:4)	
	Max. Resolution	1024 (W) x 768 (H)	1280 (W) x 1024 (H)	
	Brightness (cd/m²)	450	350	
LCD	Contrast Ratio	800 : 1	800 : 1	
	LCD Color	16.2M	16.7M	
	Pixel Pitch (mm)	0.297 x 0.297	0.26 x 0.26	
	Viewing Angle (H-V)	160° / 150°	170° / 160°	
	Backlight MTBF (hrs)	70000	50000	
	SBC Model	FPPCME	3-H81-R10	
dathauha aud	CPU	LGA1150 Intel® 4th generation Core™ i7/i5, Per	ntium® or Celeron® processor with up to 65W TDP	
Motherboard	Chipset	Intel	® H81	
	RAM	Support 2 x 204-pin 1066/1333/1600 MHz du	ıal-channel DDR3 SO-DIMM slots (max. 16GB)	
Touch	Touchscreen & Controller		3H/Penmount 9000 (Anti-glare Surface) 3H/EETI EXC3188 (Anti-UV, Anti-glare Surface)	
Input Interfaces	I/O Ports & Switch	2 x RJ-45 LAN Port 2 x USB 3.2 Gen 1 (5Gb/s) 4 x USB 2.0 1 x HDMI output	4 x RS-232 1 x RS-422/485 1 x MIC-in 1 x Line-out	
	Expansion	1 x Full-size/half-size PCIe Mini card (PCIe and USB signal) 1 x Full-size/half-size PCIe Mini card (PCIe , USB and mSATA signal)		
Wireless LAN		802.11 b/g	g/n (optional)	
Storage			/SSD drive bay nSATA	
	Construction Material	Aluminum front cover and sheet metal rear cover		
	Mounting	Panel mount, rack mount, 100x100 VESA mount		
Naalaal	Enclosure Color	Black C		
Physical	Dimensions (mm)	303 x 378.5 x 68.7	341.4 x 408.4 x 73.8	
	Cutout Dimensions (mm)	285.6 x 361.1	323 x 390	
	Net/ Gross Weight (kg)	5.6/ 8.3	7.5/10.7	
	Operating Temperature (with air flow)	-10°C ~ 50°C		
	Storage Temperature	-20°C ~ 60°C		
Environment	Humidity	10% to 95% (non-condensing)		
	IP Level	Fron	ıt IP 65	
	Safety and EMC	CE & FCC certified		
Power Supply	AC Input	AC input ATX power supply - P/N: 63030-010220-100-RS - 220W power supply - Input: 90VAC-264VAC, 50/60Hz - Output (max.): 3.3V@10A, 5V@14A, 12V@14A, -12V@0.3A		
Power Consumption	on	80W	100W	

Ordering Information

Part N	0.	Description
	PPC-F15AA-H81i-P/4G/PC-R23	15" 450 cd/m² XGA Panel PC with Intel® H81 chipset, Intel® Pentium® Processor G3420 (3M Cache, 3.20 GHz), TDP 53W, 2GB RAM*2, black color, PSU ACE-A622C, projective capacitive touch window with AG coating, R23
15"	PPC-F15AA-H81i-i5/4G/PC-R23	15" 450 cd/m² XGA Panel PC with Intel® H81 chipset, Core i5 Quad Core i5-4570S Processor (6M Cache, up to 3.60GHz), TDP 65W, 2GB RAM*2, black color, PSU ACE-A622C, PCAP touch window with AG coating, R23
10	PPC-F15AA-H81i-P/4G/R-R23	15" 450 cd/m² XGA Panel PC with Intel® H81 chipset, Intel® Pentium® Processor G3420 (3M Cache, 3.20 GHz), TDP 53W, 2GB RAM*2, black color, PSU ACE-A622C, resistive touch window with AG coating, R23
	PPC-F15AA-H81i-i5/4G/R-R23	15" 450 cd/m² XGA Panel PC with Intel® H81 chipset, Core i5 Quad Core i5-4570S Processor (6M Cache, up to 3.60GHz), TDP 65W, 2GB RAM*2, black color, PSU ACE-A622C, resistive touch window with AG coating, R23
	PPC-F17AA-H81i-P/4G/PC-R14	17" 350 cd/m² SXGA Panel PC with Intel® H81 chipset, Intel® Pentium® Processor G3420 (3M Cache, 3.20 GHz), TDP 53W, 2GB RAM*2, black color, PSU ACE-A622C, projective capacitive touch window with AG coating, R14
17"	PPC-F17AA-H81i-i5/4G/PC-R14	17" 350 cd/m² SXGA Panel PC with Intel® H81 chipset, Core i5 Quad Core i5-4570S Processor(6M Cache,up to 3.60GHz),TDP 65W, 2GB RAM*2, black color, PSU ACE-622C, projective capacitive touch window with AG coating, R14
17	PPC-F17AA-H81i-P/4G/R-R14	17" 350 cd/m² SXGA Panel PC with Intel® H81 chipset, Intel® Pentium® Processor G3420 (3M Cache, 3.20 GHz), TDP 53W, 2GB RAM*2, black color, PSU ACE-A622C, resistive touch window with AG coating, R14
	PPC-F17AA-H81i-i5/4G/R-R14	17" 350 cd/m² SXGA Panel PC with Intel® H811 chipset, Core i5 Quad Core i5-4570S Processor (6M Cache, up to 3.60 GHz), TDP 65W, 2GB RAM*2, black color, PSU ACE-622C, resistive touch window with AG coating, R14


Options

Item	PPC-F15A	PPC-F17A
Arm	ARM-31-RS	ARM-31-RS
Stand	STAND-A21 STAND-C19-R10	STAND-C19-R10 STAND-A21-R10
Wall Mount Kit	WK-1	190MS-R10
Panel Mount Kit	FPK-04-R10	
Rack Mount Kit	FRK15-R10	FRK17-R10


Packing List

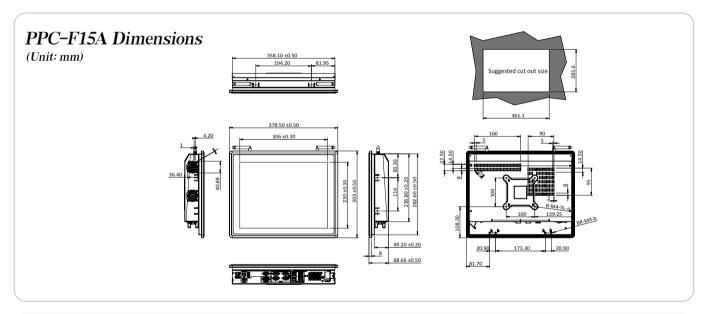
Item	Q'ty	Remark
Power Cord	1	Depends on shipping region
Screw Kit	1	

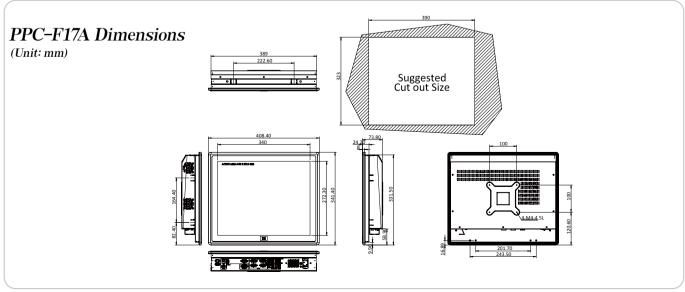
PPC-F15A Fully Integrated I/O



PPC-F17A Fully Integrated I/O







PPC-F Bay Trail Fanless Series

8"/10.4" Fanless Intel® Bay Trail Solution

Features

- 8" and 10.4" fanless industrial panel PC
- 2.0 GHz Intel® Celeron® J1900 quad-core processor or 1.58 GHz Intel® Celeron® N2807 dual-core processor
- Low power consumption DDR3L memory supported
- IP 65 compliant front panel
- 9 V~30 V wide DC input
- mSATA SSD suppoted
- Dual GbE for backup
- -10°C~50°C extended operating temperature













	Model	PPC-F08B-BT	PPC-F10B-BT		
	LCD Display	8" (4:3)	10.4"		
	Max. Resolution	800 (W) x 600 (H)	800 (W) x 600 (H)		
	Brightness (cd/m²)	500	400		
	Contrast Ratio	500:1	700:1		
_CD	LCD Color	16.2M	16.2M		
	Pixel Pitch (mm)	0.2025 (H) x 0.0675 (V)	0.264 (H) x 0.264 (V)		
	Viewing Angle (H-V)	140° / 120°	160° / 140°		
	Backlight MTBF (hrs)	50000	30000		
Madhaulaa au	CPU	Intel® Celeron® J1900 qua	d-core on-board SoC, 2GHz		
Motherboard	RAM	1 x 204-pin DDR3L SO-	DIMM slots (max. 8GB)		
Touch	Touchscreen & Controller	5-wire resistive type flat touch	nscreen, PenMount DMC9000		
	Surface Hardness	3H	3H		
1 x R (DB-5 2 x U 2 x G 1 x P 1 x R 1 x A 1 x A 1 x A 1 x A 1		1 x RS-232 COM port (RJ-45 connector) 1 x RS-232/422/485 COM port (DB-9 connector) (RI/5V/12V) 2 x USB 3.2 Gen 1 (5Gb/s) 2 x GbE LAN 1 x Power switch 1 x Reset button 1 x AT/ATX switch 1 x Audio port (line-out) 1 x 9 V~30 V lockable power jack	1 x RS-232 COM port (RJ-45 connector) 1 x RS-232/422/485 COM port (DB9 connector) (RI/5V/12V) 2 x USB 2.0 2 x USB 3.2 Gen 1 (5Gb/s) 2 x GBE LAN 1 x Power switch 1 x Reset button 1 x AT/ATX switch 1 x Audio port (line-out) 1 x 9 V~30 V lockable power jack		
Expansion		1 x Full-size/half-size PCle Mini slot (mSATA/PCle/USB signal) 1 x Half-size PCle Mini slot (PCle signal only)			
Wireless LAN		802.11 b/g/n (optional)			
Storage	SSD	mSATA	mSATA		
Jiorage	HDD	N/A	1 x 2.5" HDD bay		
	Construction Material				
	Mounting	Stand, panel mount, rack mount, VESA 75x75	Stand, panel mount, rack mount, VESA 75x75/100x100		
Physical	Enclosure Color				
,	Dimensions (mm)	182.2 x 222.2 x 44	232.4 x 285.2 x 44		
	Net Weight	1.17 kg	1.77 kg		
	Cut-out Dimensions (mm)	207 x 154	267.2 x 214.4		
	Operating Temperature (with air flow)	-10°C~50°C (14°F~122°F)			
Environment	Storage Temperature	-20°C~60°C	(-4°F~140°F)		
	Humidity	10% to 95% (non-condensing)			
	IP Level	IP 65 compliant front panel			
	Safety and EMC		ass A certified		
Power	Power Adapter	36W Pow Input: 90 - 264	10036-210-RS er Adapter V AC, 50/60Hz 12V DC		
	Power Requirement	9 ~ 30V DC			
		28W 34W			

Ordering Information

Part No.	Description
PPC-F08B-BT-J1/2G/ R-R11	8" 500 cd/m² SVGA panel PC with Intel® Celeron® processor J1900, TDP 10W, 2GB DDR3L RAM, black color, 9-30V DC input, resistive touch window, R11
PPC-F10B-BT-J1/2G/ R-R11	10.4" 400 cd/m² SVGA panel PC with Intel® Celeron® processor J1900, TDP 10W, 2GB DDR3L RAM, black color, 9-30V DC input, resistive touch window, R11

Options

Item	PPC-F08B	PPC-F10B		
Arm	ARM-11-RS	ARM-11-RS		
Stand	STAND-C12-R10	STAND-C12-R10		
Wall Mount Kit	AFLWK-12	AFLWK-12		
Panel Mount Kit	FPK-07-R10 FPK-09-R10			
Wi-Fi Kit	EMB-WIFI-KIT01-R20			


Packing List

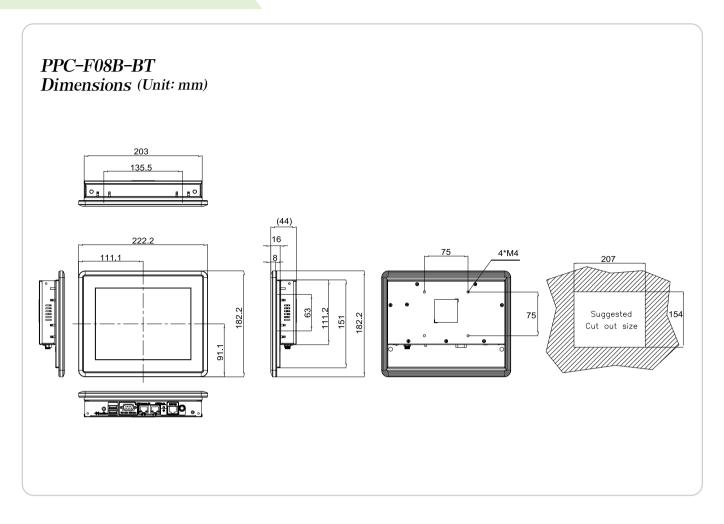
Item	Q'ty	Remark
PPC-FxxB-BTi Panel PC	1	
Power Cord	1	Part numbers vary by regions
Screw Pack	1	Including necessary screws
Power Adapter	1	9V~30V DC P/N: 63040-010036-210-RS

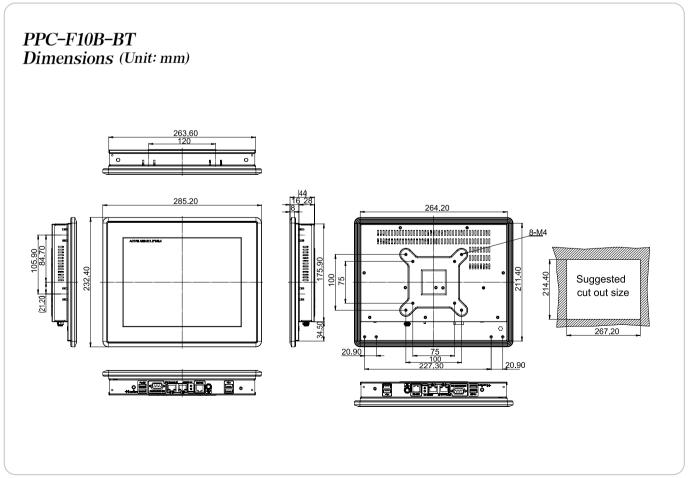
PPC-F08B Fully Integrated I/O



PPC-F10B Fully Integrated I/O







PPC-F Bay Trail Fanless Series

12"/15"/17"/19" Fanless Intel® Bay Trail Solution

Features

- Intel® Celeron® J1900 quad-core SoC
- Robust IP65 aluminum front bezel
- Aesthetic ultra-thin bezel for seamless panel mount installation
- Projected capacitive multi-touch and resistive single touch options
- Dual full-size PCIe Mini card expansion
- 9V~36V DC wide range DC input















	Model	PPC-F12B-BT	PPC-F15B-BT	PPC-F17B-BT		
	LCD Display	12.1" (4:3)	15" (4:3)	17" (5:4)		
	Max. Resolution	1024 (W) x 768 (H)	1024 (W) x 768 (H)	1280 (W) x 1024 (H)		
	Brightness (cd/m²)	600	450	350		
OD.	Contrast Ratio	700 : 1	800 : 1	800 : 1		
LCD	LCD Color	16.2M	16.2M	16.7M		
	Pixel Pitch (mm)	0.24 x 0.24	0.297 x 0.297	0.26 x 0.26		
	Viewing Angle (H-V)	160° / 140°	160° / 150°	170° / 160°		
	Backlight MTBF (hrs)	50000	70000	50000		
Motherboard	CPU	Intel® C	celeron® processor J1900 (2M cache, up to 2.4	12 GHz)		
Motherboard	RAM	2 x 204-pin	DDR3L SO-DIMM slot (max. 8GB), pre-installe	ed with 2GB		
Touch	Touchscreen & Controller		ngle touch window, 3H/Penmount DMC9000 (Active touch window, 6H/EETI EXC3188 (Anti-			
Input Interfaces	I/O Ports & Switches	2 x RJ-45 LAN port 2 x USB 3.2 Gen 1 (5Gb/s) 2 x USB 2.0 1 x HDMI 2 x RS-232 1 x RS-232 1 x RS-232/422/485 1 x VGA 1 x 9 V-36 V DC jack (4-pin) 1 x 9 V-36 V DC terminal block 1 x Line-out (PPC-F15B & PPC-F17B & PPC-F19B only) 1 x Power switch 1 x Full-size PCle Mini slot (PCIe/USB signal) 1 x Full-size/Palf-size PCle Mini slot (PCIe/USB signal)				
	Expansion					
Wireless LAN			802.11 b/g/n (optional)			
Orive Bay	1 x 2.5" HDD/SSD drive bay					
	Construction Material	A	luminum front panel and sheet metal rear cove	er		
	Mounting	Panel mount, rack mount, VESA 100x100				
Physical	Enclosure Color	Black C				
Physical	Dimensions (mm) (W x L x D)	262.2 x 322.2 x 47.2	303 x 378.5 x 46.2	341.4 x 408.4 x 51.8		
	Weight (Net)	3.2 kg	4.1 kg	5 kg		
	Cutout Dimensions (mm)	244.8 x 304.8	285.6 x 361	323 x 390		
	Operating Temperature (with air flow)		-10°C~50°C (14°F~122°F)			
	Storage Temperature	-20°C~60°C (-4°F~140°F)				
Environment	Humidity	10% to 95% (non-condensing)				
	IP Level	IP 65 compliant front panel				
	Safety and EMC	CE & FCC Class A certified				
Power	Power Adapter		P/N: 63040-010060-220-RS 60W Power Adapter Input: 90 ~ 264V AC, 50/60Hz Output: 12V DC			
	Power Requirement	9 V~36 V DC				
	Power Consumption	40W	41W	42W		

Ordering Information

Part No.	Description
PPC-F12B-BTi-J1/2G/PC-R13	12.1" 600 cd/m² XGA Panel PC with Intel® Celeron® Processor J1900, TDP 10W, 2GB RAM*1, black color, 9-36V DC input, projected capacitive touch window with AG coating, R13
PPC-F12B-BTi-J1/2G/R-R13	12.1" 600 cd/m² XGA Panel PC with Intel® Celeron® Processor J1900, TDP 10W, 2GB RAM*1, black color, 9-36V DC input, resistive touch window with AG coating, R13
PPC-F15B-BTi-J1/2G/PC-R23	15" 450 cd/m² XGA Panel PC with Intel® Celeron® Processor J1900, TDP 10W, 2GB RAM*1, black color, 9-36V DC input, projected capacitive touch with AG coating, R23
PPC-F15B-BTi-J1/2G/R-R23	15" 450 cd/m² XGA Panel PC with Intel® Celeron® Processor J1900, TDP 10W, 2GB RAM*1, black color, 9-36V DC input, resistive touch window with AG coating, R23
PPC-F17B-BTi-J1/2G/PC-R13	17" 350 cd/m² SXGA Panel PC with Intel® Celeron® Processor J1900, TDP 10W, 2GB RAM*1, black color, 9-36V DC input, projected capacitive touch window with AG coating, R13
PPC-F17B-BTi-J1/2G/R-R13	17" 350 cd/m² SXGA Panel PC with Intel® Celeron® Processor J1900, TDP 10W, 2GB RAM*1, black color, 9-36V DC input, resistive touch window with AG coating, R13


Options

Item	PPC-F12B	PPC-F15B	PPC-F17B
Arm		ARM-31-RS	
Stand	STAND-C12-R10	STAND-C19-R10	STAND-C19-R10
Wall Mount Kit		WK-190MS-R10	
Panel Mount Kit	FPK-09-R10	FPK-10-R10	FPK-10-R10
Rack Mount Kit	FRK12-R10	FRK15-R10	FRK17-R10
Wi-Fi Kit	EMB-WIFI-KIT01-R20	EMB-WIFI-KIT11-R20	EMB-WIFI-KIT11-R20
iRIS (IEI Remote Intelligent System) Kit		iRIS-2400-RS	


Packing List

Item	Q'ty	Remark
PPC-FxxB-BTi Panel PC	1	
Power Cord	1	Part numbers vary by regions
Screw Pack	1	Including necessary screws
Power Adapter	1	9V~36V DC (P/N: 63040-010060-220-RS)


PPC-F12B Fully Integrated I/O

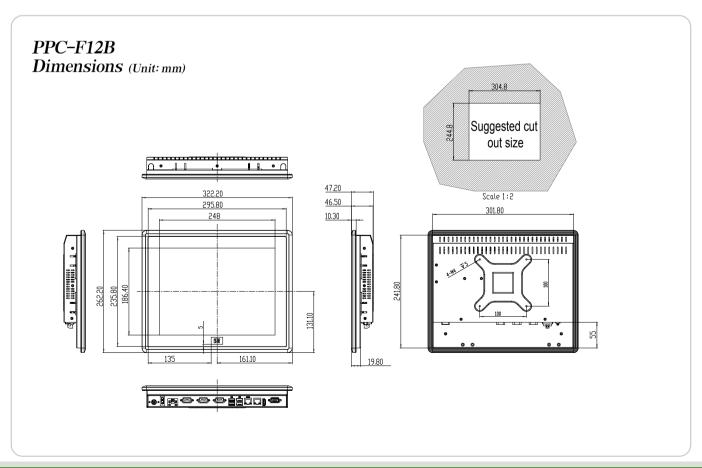


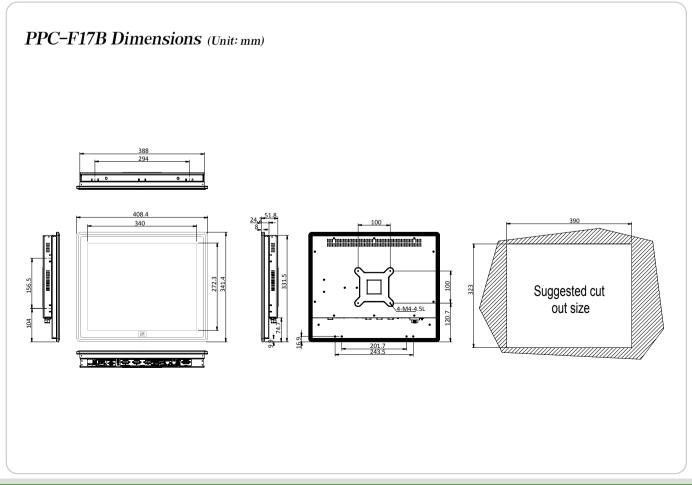
PPC-F15B Fully Integrated I/O



PPC-F17B Fully Integrated I/O







Vertical Market PPC Selection Guide





Marine Series

Model		S19A-QM87	S24A-QM87		
	LCD Size	19"	24"		
	Max. Resolution	1280 x 1024	1920 x 1080		
	Brightness (cd/m²)	300	300		
Diamley	Contrast Ratio	2000:1	5000:1		
Display	LCD Color	16.7M	16.7M		
	Pixel Pitch (mm) (HxV)	0.294 x 0.294	276.75 x 276.75		
	Viewing Angle (V/H)	178° / 178°	178° / 178°		
	Backlight MTBF (hrs)	50000	50000		
Touch	Touchscreen	Projected capacitive touc	ch with USB interface, 6H		
	СРИ	Intel® 22nm 4th Generation Mobile	Core™ i5-4400E 2.7GHz processor		
	Chipset	Intel® QM87	Intel® QM87		
Motherboard	RAM	Two 204-pin 1600/1333 MHz dual-channel DDR3 SDRAM support up to 16GB			
	Ethernet	GbE1: Intel® I217LM with Intel® AMT 9.0 support GbE2: Intel® I210-AT PCIe controller			
	Audio Codec	N/A	N/A		
I/O Ports and Switches		2 x CAN-bus 2.0B, 3-pin (2.5KV isolation protectio 1 x DB-9 RS-232 (non-is	cable supporting KB/MS) terminal block on) olated), 5 (2.5KV isolation protection) teaming support)		
Drive Bay	HDD Driver Bay	-	-		
Dilve Day	SSD	2 x SSD Bay & 1 x CFast	2 x SSD Bay & 1 x CFast		
Expansion Slot		2 x PCIe Mini card	2 x PCIe Mini card		
System Cooli	ng	Fanless	Fanless		
Environment	Operating Temperature	-15°C to 55°C (5% to 95% RH)			
2	Storage Temperature	-20°C to 60°C			
IP Rating		Front IP 66 / Rear IP 22			



Marine Series

The maritime field faces critical environmental challenges, making reliable and rugged systems essential. IEI provides maritime professionals and marine-grade panel PCs and monitors and embedded box that use leading technologies and reliable designs which are perfect for applications on the dock, on the open deck, or in the control room or bridge.

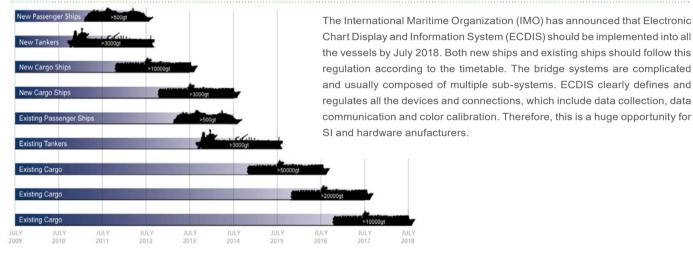








ECDIS Implementation Schedule

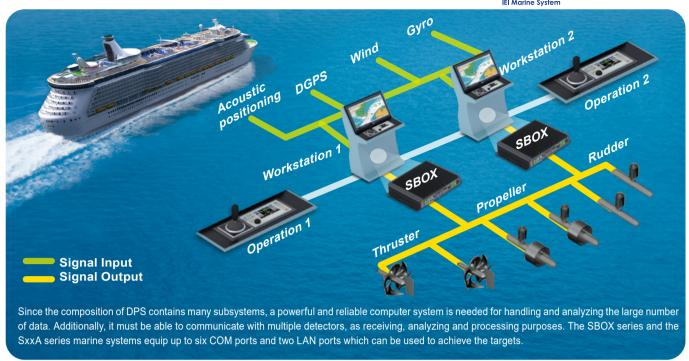


Dynamic Position System (DPS)

Dynamic Positioning System (DPS) is a closed-loop control system. It is driven by the control system of the ship to counteract the environmental forces to the ship, such as wind, waves and ocean currents. This mechanism could make ship remain in the position on the sea. DPS precisely calculates the propellant force by continuously monitoring the ship position deviation and analyzing the natural forces which could affect ship's navigation direction. This process could make the ship remain in the correct position and maintain the right direction.

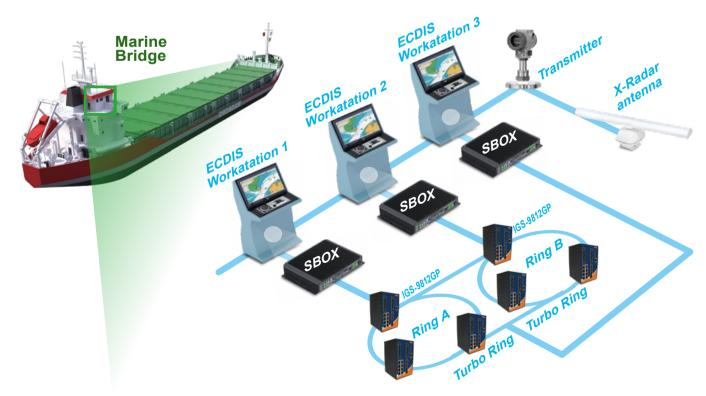
DPS is commonly used at various marine applications, such as subsea engineering work, underwater salvage, marine resources survey, marine engineering lifting, marine engineering umbilical laying, deep diving support, underwater engineering operations and marine engineering comprehensive test. DPS consists of measurement systems, control systems, power systems and propulsion systems, and other components. DPS possesses many functions which include maintaining the specified location, targeting, automatic searching for the best bow position, turning point tracking, ROV automatic tracking, changing the center of rotation, automatic navigation, parallel movement and other functions.





Electronic Chart Display and Information System (ECDIS)

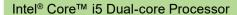
The bridge system usually needs to collect and analyze many observation data, including anemometer stations, speed logs, weather stations and GPS signal. In order to precisely observe the changing walruses, the sensors are usually located at the top of ship or in the open deck. Therefore, with the long distance communication, these signals and communication paths should all follow specific regulation such as NEMA 0813. There are large amounts of data received at bridge, and they should be carefully processed and precisely analyzed. A powerful and reliable embedded box or panel PC is necessary for this task. IEI marine embedded box, the SBOX series, equips up to six COM ports which can be used to synchronously handle a large amount of data. The system of ship bridge consists of many sub-systems, which includes navigation system, path control system, radar system, etc. Most of them usually have dual system in order to prevent the failure of primary system. Additionally, dual system could also appear the identical information such as sea chart to the captain and pilot simultaneously. In practical application, dual or more LAN ports are necessary for connecting and controlling multiple monitors. The SBOX series and the S24A/S19A series contain six ports and two LAN ports to fulfill the requirements mentioned above.





Marine Panel PC Series

S19A-QM87





- 19"Fanless Panel PC with 4th Generation Intel® Core™ i5 Dual-core Processor
- -15°C ~ +55°C Wide Temperature and IP66 Protection with Flat-bezel Projected Capacitive Touchscreen
- Excellent Visual Performance
 - Three independent displays
 - Full OSD function configuration
 - 0%~100% full range dimming
 - 178°/178° wide viewing angles
- Optical bonding improves visibility under bright light (optional)
- Isolation Protection
 - RS-232/422/485 isolated serial ports
 - Isolated 18V ~ 36V DC input
 - 2 x Isolated CAN-bus 2.0B
- iRIS Remote Management Module













Specific			MARITIME		
Model			S19A-QM87		
	LCD Size		19"		
	Panel Type		PMVA		
	Max. Resolution		1280 x 1024 (5:4)		
	Contrast Ratio		2000 : 1		
LCD	Brightness (cd/m²)		300		
200	LCD Color		16.7M		
	Pixel Pitch (um)		294 x 294		
	Viewing Angles (H-V)		178° / 178°		
	Backlight MTBF (HRs)	50000			
Touchscreen			EEX3188 (10 point), 6H	1	
	SBC Model		SMB-QM87-R10		
Cuntors	Chipset		Intel® QM87		
System	CPU		Intel® 22nm 4th generation Mobile Core™ i5-4	·	
	RAM		4GB 1600MHz DDR3 SDRAM Two 204-pin 1600/1333 MHz dual-channel DDR3 :		
Input Interfaces	I/O Ports & Switch	2 x USB 2.0 2 x USB 3.2 Gen 1 (5Gb/s) 1 x VGA 1 x DVI-D 1 x HDMI 1 x Mic-in	1 x Line-out 1 x Line-in 2 x Antenna SMA hole (reserved) 1 x Isolated 18V ~ 36V DC 3-pin terminal block 1 x Power button 1 x PS2 (through Y-type cable supporting KB/MS)	4 x DB-9 RS-232/422/485 (2.5 kv isolation protection) 2 x RJ-45 GbE LAN with teaming support (2kV isolation protection) 2 x CAN-bus 2.0B, 3-pin terminal block (2.5 kv isolation protection) 1 x DB-9 RS-232 (non-isolated)	
Expansion		2 x Full-size PCIe Mini slot			
Ethernet Controller		GbE1: Intel® I217LM with Intel® AMT 9.0 support GbE2: Intel® I210-AT PCIe controller			
Sensor			Ambient light sensor (0% ~	100%)	
OSD		Menu, brig	htness down, brightness up, LCD on/off by cap-sense	or (graphics engine: Genesis STDP6038)	
Storage			2 x 2.5" SSD bay with RAID 0/1 1 x Accessible CFast soc		
LED Indicator	r		Power (power on: green; power off: orange)/storage	ge (red, blinking)/IPMI (blue)	
Power Requir	rement		Isolated 24V DC (18~31.2 V DC), screw-type	pe 3-pin terminal block	
Operating Ter	mperature		-15°C ~ 55°C (5°F ~ 131	°F)	
Storage Temp	perature	-20°C ~ 60°C (-4°F ~ 140°F)			
Humidity		5% to 95% RH			
Thermal Desi	_	Fanless			
Watchdog Tir	ner	Supports 1~255 sec. system reset			
Certifications		EMC: CE, FCC Safety: DNV GL CG-0339, IEC 60945 4th, IACS-E10, IEC 61174 IP rating: IP66 compliant front panel and IP22 compliant rear cover			
Housing		Front aluminum sheet metal (Black C)			
Cut-out Dimensions (L x W)		442 mm x 373 mm			
Dimensions (L x W x H)		463 mm x 394 mm x 113 mm			
Net Weight (kg)		9.91			
Gross Weight (kg)		13.38			
Vibration and Shock			IEC 60945 / DNV GL CG-0339 /	IACS-E10	
Power Supply (DC Input)		DC Input ATX Power Supply - P/N: 041D710-00-101-RS - 150W power supply		4V DC, 8-4A (max.) max.): 12V @13A	
Power Consu	mption	.cc.r porior suppry	112W		
rower Consumption			11211		



Ordering Information

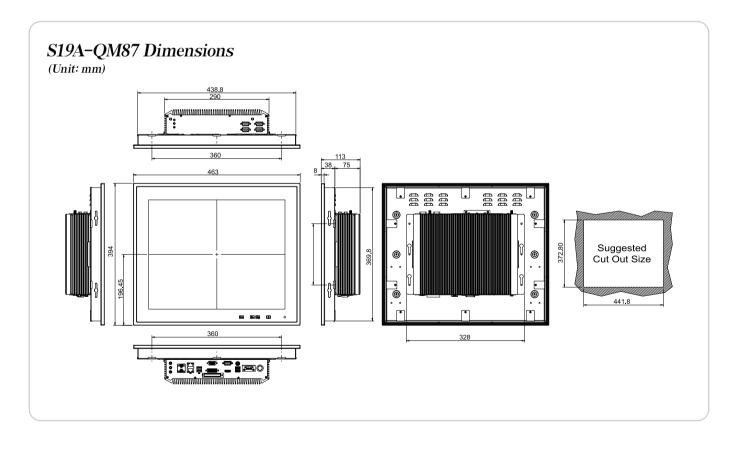
P/N	Description
S19A-QM87i-i5/PC/4G-R11	19" 300cd/m² SXGA marine panel PC with Intel® Mobile Core™ i5-4400E 2.7GHz CPU, 2*2GB DDR3 RAM, projected capacitive touch screen, isolated 18-36V DC, R11

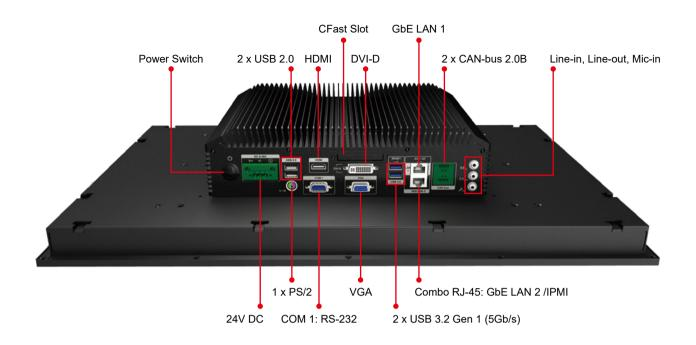
Options

Item	Part No.	Description
Desktop Stand	STAND-S24A-R10	For S19A

Packing List

Item	Q'ty	Remark
S19A-QM87	1	
Screw Pack	1	Including necessary screws
PS/2 Cable	1	Round cable; PS/2 cable
Wire Strain Band	3	Wire strain band







Four OSD Keys by Cap-sensor (Menu, Brightness down, Brightness up, LCD on/off)





Marine Embedded Box Series

SBOX-100-QM87

Intel® Core™ i5 Dual-core Processor



Features

- Fanless marine computer with 4th Generation Intel® Core™ i5 dual-core processor
- -15°C ~ +55°C wide temperature
- Isolation protection
- » 4 x RS-232/422/485 isolated serial ports
- » Isolated 18 V~24 V DC input
- » 2 x Isolated CAN-bus 2.0B
- 2 x 2.5" SSD bay with RAID 0/1 function







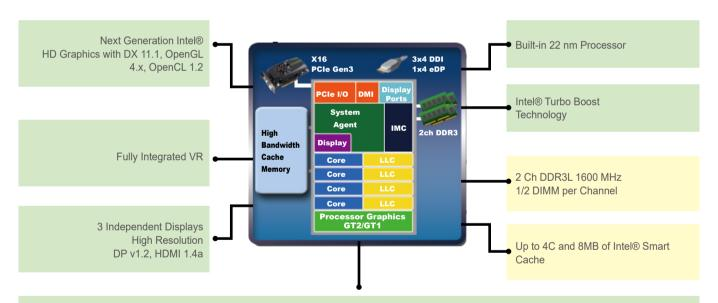




■ Intel® Core™ i5 High Performance Computing Power in a Fanless Design

IEI's high performance marine solutions are built with the powerful Intel® Core™ i5 CPU within a fanless system architecture. No matter your applications are general marine system management, monitoring or conning systems, radar systems, or ECDIS navigation, IEI's marine computers will give you the most stability than ever.

- Improved CPU performance with Intel® 22nm 4th Generation Mobile Core™ i5-4400E 2.7 GHz processor
- Two 204-pin 1600/1333MHz dual-channel DDR3 SDRAM support up to 16 GB



Intel® AVX 2.0 + Intel® AES New Instructions and Improvements




With IEI's fanless solutions, your vessels can avoid the bothersome of replacement of fan, increasing safety and efficiency for the crew and the entire ship.

Three independent aluminum heat sinks help the heat dissipate averagely, and help the system efficiently achieve wide operating temperature range between -15°C~55°C.



■ 3 independent displays: HDMI, DVI, and VGA

The three simultaneously independent displays are supported via the on-board video output combinations of VGA, DVI and HDMI. This versatile combination of display output options make the marine system ideal for multi-monitor required applications in the bridge room.





■ Multiple Isolated Ports for Comprehensive Protection against Electrical Surges

Ground loop and electric surges are common in the marine applications of electronic products due to the dense placement of devices. These stray electrical signals can cause equipment damage or malfunction.



■ Isolated 18 V~24 V DC power 2250 V DC Input to Output Basic Insulation



■ 2.5 kV isolation protection on the RS-232/422/485

IEI marine computer is protected from any stray electrical signals from other devices on the ship. Electric surges that were generated from other electronic devices which often passed through serial lines to the marine computer can cause severe damage and malfunction to the computers.

■ Two independent CAN 2.0B channels with 2.5 kV isolation protection

CAN 2.0B is a kind of marine electronic data network for communication between marine electronic devices such as chart plotters, navigation instruments, GPS receivers, etc.




www.ieiworld.com

Front view



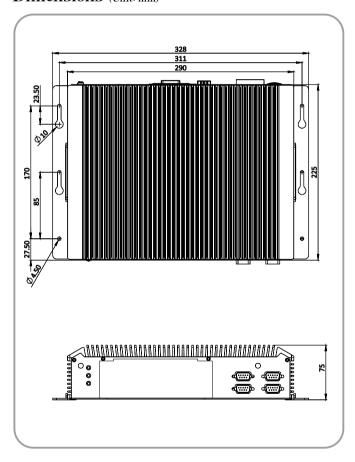
Rear view



Specifications

Model		SBOX-100-QM87	
Color		Black	
Ohaasia	Dimensions (WxHxD) (mm)	290 x 75 x 225	
Chassis	System Fan	Fanless	
	Chassis Construction	Extruded aluminum alloy	
	CPU	Intel® mobile Core™ i5-4400E (2.7 GHz, 37W)	
Motherboard	Chipset	Intel® QM87	
Motherboard	System Memory	2 x 204-pin DDR3 SO-DIMM slot (system max. 16 GB) Pre-installed 4 GB DDR3 SO-DIMM	
IPMI	iRIS Solution	iRIS-2400	
Storage	Hard Drive	2 x 2.5" SATA 6Gb/s SSD bay with RAID 0/1 function	
	CF Card/CFast	1 x CFast	
	PS2 (KB/MS)	1	
	USB 3.2 Gen 1	2	
	USB 2.0	2	
	Ethernet	2 x RJ-45 with teaming support 1 x PCIe GbE by Intel® I217LM 1 x PCIe GbE by Intel® I210-AT (2 with 2 kV isolation)	
I/O Interfaces	COM Port	1 x DB-9 (non-isolated) 4 x RS-232/422/485 (with 2.5 kV isolation)	
	CAN-bus/OBD-II	2 x CAN-bus (with 2.5 kV isolation)	
	Display	1 x VGA, 1 x DVI-D, 1 x HDMI	
	Resolution	VGA: Up to 1920 x 1200 @ 60 Hz HDMI: Up to 2500 x 1600 @ 60 Hz DVI-D: Up to 2500 x 1600 @ 60 Hz	
	Audio	1 x Line-out, 1 x Line-in, 1 x Mic-in	
	Wireless	2 x Antenna SMA hole (reserved)	
Expansions	PCIe Mini	2 x Full size*	
LED Indicator & Button	Indicator	Power (power on: green, power off: orange), storage (red, blinking), IPMI (blue)	
	Power Input	Terminal block: Isolated 24V DC (18~31.2 V DC)	
Power	Consumption	100 W (Intel® mobile Core™ i5-4400E with 4 GB DDR3 memory)	
	Mounting	Wall mount	
	Operating Temperature	-15°C \sim 55°C (5°F \sim 131°F) with air flow (SSD)	
	Storage Temperature	-20°C ~ 60°C (-4°F ~140°F)	
Reliability	Humidity	5% ~ 95%, non-condensing	
	Operating Shock	IEC 60945 and DNV 2.4 IASC-E10 compliant	
	Operating Vibration	120 00070 and DRV 2.7 IAGO-ETO compilant	
	Weight (Net/Gross)	4.08 kg / 6.03 kg	
	Safety/EMC	EMC/CE/FCC/DNV GL CG-0339, IEC 60945 4th, IACS-E10, IEC 61174 compliant IP rating: IP22 compliant rear cover	
os	Supported OS	Microsoft® Windows® Embedded 8, Microsoft® Windows® Embedded Standard 7 E	

Dimensions (Unit: mm)



Ordering Information

Part No.	Description
SBOX-100-QM87i- i5/4G-R10	Fanless marine computer with Intel® Mobile Core™ i5-4400E 2.7 GHz processor, 4 GB DDR3 memory, iRIS-2400 supported, isolated 18 V~36 V DC, R10

Packing List

Item	P/N	Qty	Remark
PS/2 cable	32006-000300-100-RS	1	PS/2 cable
Rubber pad & screw pack		1	Rubber pad & screw pack

Waterproof Certification Laboratory

IEI follows standard testing procedures (UL 50) to design ruggedized LCD products with high reliability. We mainly provide IP 64, IP 65 and the latest IP 67 specifications in various dust and water resistant mechanical designs, ideal for outdoor and harsh environment applications.



IEI's LCD products are front sealed and tested in the certified house chamber under UL's Witnessed Test Data Program (WTDP).



IP 66 / UL 50



IP 64



IP 65



UL 50 Certificate
Chamber strickly approved by Underwriters
Laboratories Inc.

IEI's in-house water resistance chamber is approved by the UL organization commonly recognized in North America.





The IP Code defined in international standard IEC 60529 classifies the degrees of protection provided against the intrusion of solid objects, dust, accidental contact, and water in electrical enclosures. It consists of the letters IP followed by two digits and an optional letter. The digits indicate conformity with the conditions summarized in the tables below.

First digit

The first digit indicates the level of protection that the enclosure provides against access to hazardous parts

	Level	Object size protected against	Effective against
0	[222]	-	No protection against contact and ingress of objects
1	●[]●Ø50mm	>50 mm	Any large surface of the body, such as the back of a hand, but no protection against deliberate contact with a body part
2	•[]• Ø12.5mm	>12.5 mm	Fingers or similar objects
3	□ : - □ : ± 2.5mm	>2.5 mm	Tools, thick wires, etc.
4		>1 mm	Most wires, screws, etc.
5	~~~ ~~~ !!	dust protected	Ingress of dust is not entirely prevented, but it must not enter in sufficient quantity to interfere with the satisfactory operation of the equipment; complete protection against contact
6	**************************************	dust tight	No ingress of dust; complete protection against contact

Second digit

Protection of the equipment inside the enclosure against harmful ingress of water.

	Level	Protected against	Details
0	-	not protected	_
1		dripping water	Dripping water (vertically falling drops) shall have no harmful effect
2	WW	dripping water when tilted up to 15°	Vertically dripping water shall have no harmful effect when the enclosure is tilted at an angle up to 15° from its normal position
3	WWW	spraying water	Water falling as a spray at any angle up to 60° from the vertical shall have no harmful effect
4		splashing water	Water splashing against the enclosure from any direction shall have no harmful effect
5	==) (==	water jets	Water projected by a nozzle against enclosure from any direction shall have no harmful effects
6	==))	powerful water jets	Water projected in powerful jets against the enclosure from any direction shall have no harmful effects
7		immersion up to 1 m	Ingress of water in harmful quantity shall not be possible when the enclosure is immersed in water under defined conditions of pressure and time (up to 1 m of submersion)
8		immersion beyond 1 m	The equipment is suitable for continuous immersion in water under conditions which shall be specified by the manufacturer
9K	90° 60°	Powerful high temperature water jets	Protected against close-range high pressure, high temperature spray downs. Test duration: 30 seconds in each of 4 angles, Water temperature: 80°C